# **OKI** Electronic Components

## OD8605A, OD8605B, OD8605D

### **Preliminary**

This version: Jul. 2000

156Mbps PIN-Preamplifier Receiver Coaxial Module

#### **GENERAL DESCRIPTION**

OD8605 series are optical receiver modules that use an InGaAs PIN photodiode with a low noise Pre-Amplifier. Package style is a hermetically sealed coaxial package with single or multi mode fiber pigtail. These receiver modules were designed especially for 156Mbps SONET/SDH applications.

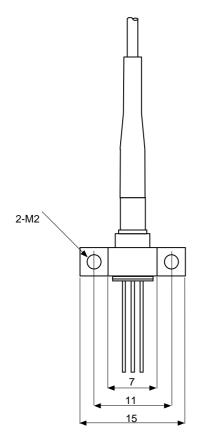
#### **FEATURES**

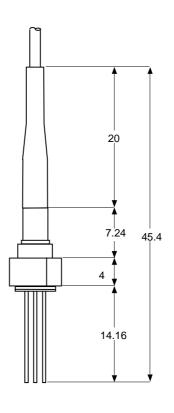
- Single 5.0 V supply
- Automatic gain control
- Sensitivity: -35 dBm (Typ.)
- Single output

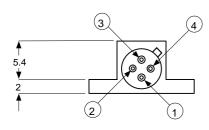
#### **APPLICATIONS**

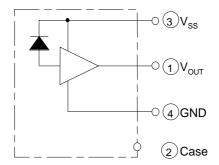
- Digital optical transmission receivers
- 156Mbps SONET/SDH receivers

#### PACKAGE DIMENSIONS









Note 1: Unit = mm

Note 2: Fiber hood dimension is provisional.

#### ABSOLUTE MAXIMUM RATINGS

Parameter	Symbol	Condition	Ratings	Unit
Supply Voltage	V <sub>SS</sub>	Ta = 25°C	8	V
Incident Optical Power	Po	1a = 25 °C	-3	dBm
Operating Case Temperature	T <sub>OP</sub>	_	-20 to +85	°C
Storage Temperature	T <sub>STG</sub>	_	-40 to +85	°C

#### OPTICAL AND ELECTRICAL CHARACTERISTICS

 $(V_{SS} = 3.3 \text{ V}, \text{Wavelength} = 1310 \text{ nm & Top} = 25^{\circ}\text{C}, \text{ unless otherwise noted})$ 

Parameter	Symbol	Condition	Min.	Тур.	Max.	Unit
Wavelength	λ	_	1270	_	1620	nm
Sensitivity	PRL	156Mb/s, NRZ PRBS2 <sup>31</sup> -1, BER10 <sup>-10</sup>	_	-35	-33	dBm
Dynamic Range	Dr	_	27	_	_	dB
Bandwidth	BW	Pin = -24 dBm -3 dB from 10 MHz	100	160	_	MHz
Responsivity	R	Pin = -24 dBm	13	16	_	kV/W
Input Nose Equivalent Optical Power	NEPo	BW = 117 MHz, Pin = 0 mW	_	29.3	_	nW RMS
Recommended Supply Voltage	$V_{ss}$	_	4.5	5.0	5.5	V
Supply Current	I <sub>ss</sub>	Pin = 0 mW	27	31	35	mA

### FIBER PIGTAIL SPECIFICATIONS

#### •OD8605A

Parameter	Specifications	Unit
Туре	MM	
Mode Field Diameter	62.5	μm
Cladding Diameter	125	μm
Jacket Diameter	900	μm
Length	1 (Min.)	m
•OD8605B		•
Parameter	Specifications	Unit
Туре	SM	
Mode Field Diameter	10	μm
Cladding Diameter	125	μm
Jacket Diameter	900	μm
Length	1 (Min.)	m
•OD8605D		•
Parameter	Specifications	Unit
Туре	MM	
Mode Field Diameter	50	μm
Cladding Diameter	125	μm
Jacket Diameter	900	μm
Length	1 (Min.)	m

#### NOTICE

- 1. The information contained herein can change without notice owing to product and/or technical improvements. Before using the product, please make sure that the information being referred to is up-to-date.
- 2. The outline of action and examples for application circuits described herein have been chosen as an explanation for the standard action and performance of the product. When planning to use the product, please ensure that the external conditions are reflected in the actual circuit, assembly, and program designs.
- 3. When designing your product, please use our product below the specified maximum ratings and within the specified operating ranges including, but not limited to, operating voltage, power dissipation, and operating temperature.
- 4. Oki assumes no responsibility or liability whatsoever for any failure or unusual or unexpected operation resulting from misuse, neglect, improper installation, repair, alteration or accident, improper handling, or unusual physical or electrical stress including, but not limited to, exposure to parameters beyond the specified maximum ratings or operation outside the specified operating range.
- 5. Neither indemnity against nor license of a third party's industrial and intellectual property right, etc. is granted by us in connection with the use of the product and/or the information and drawings contained herein. No responsibility is assumed by us for any infringement of a third party's right which may result from the use thereof.
- 6. The products listed in this document are intended for use in general electronics equipment for commercial applications (e.g., office automation, communication equipment, measurement equipment, consumer electronics, etc.). These products are not authorized for use in any system or application that requires special or enhanced quality and reliability characteristics nor in any system or application where the failure of such system or application may result in the loss or damage of property, or death or injury to humans. Such applications include, but are not limited to, traffic and automotive equipment, safety devices, aerospace equipment, nuclear power control, medical equipment, and life-support systems.
- 7. Certain products in this document may need government approval before they can be exported to particular countries. The purchaser assumes the responsibility of determining the legality of export of these products and will take appropriate and necessary steps at their own expense for these.
- 8. No part of the contents contained herein may be reprinted or reproduced without our prior permission.

Copyright 2000 Oki Electric Industry Co., Ltd.